

Jason Rafeld
Executive Director



The Utility Scale Solar Energy Coalition is the trade organization representing utility scale solar developers, manufacturers, and industry leaders in the state of Ohio.

ohiosolarcoalition.com

Formed in 2020, USSEC has been working to provide industry perspectives and data to help inform a constructive dialogue with the Ohio Power Siting Board and other decision makers around the state.



Why Ohio?

Geography
Topography
Greenfield Development
Panels More Efficient
Manufactured Here In Ohio
Demand For Clean Energy
Eastern States RPS
Solar Irradiance Levels

LOWER COST

According to NREL, the cost of silicon solar cells has fallen from \$76 per watt in 1977, to \$0.20 per watt in 2020.



425 investors

27 countries

\$25tnassets under management

Respondents are planning to double their sustainable assets under management in the next five years.













































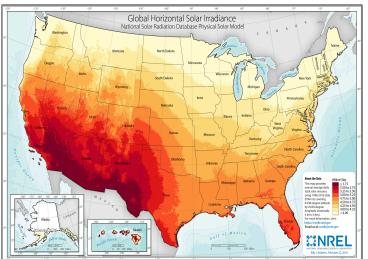


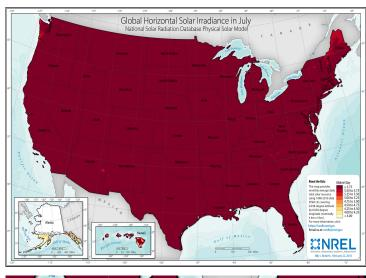




Solar Irradiance Levels In Ohio









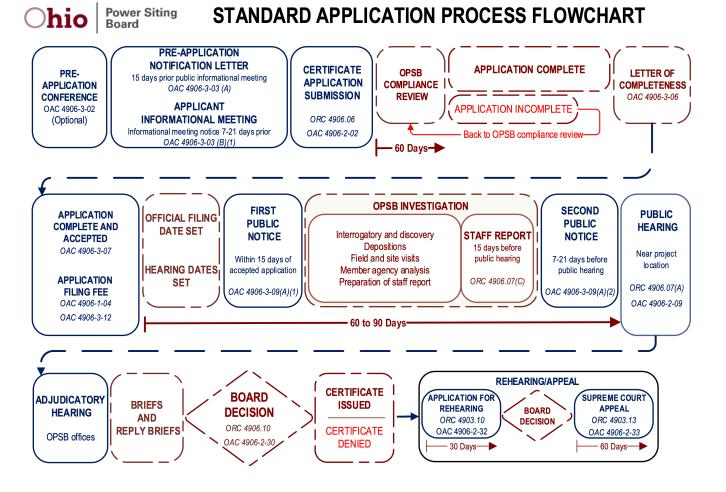
What Is It Doing For Ohio?

- Bringing business
- Providing the energy in demand from Ohio
- Keeping farms in the family
- Preserving farmland in agricultural communities





The Ohio Power Siting Board

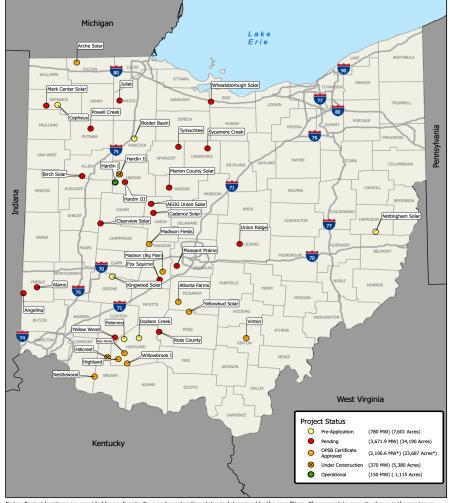


OPSB Solar Case Status



Power Siting Solar Case Status

As of 5/7/2021



Notes: Project locations are provided by applicants. Case and construction status is determined by the case filings. The nameplate capacity shown is the maximum capacity that could be built based on the number of approved photovoltaic panels and the highest nameplate capacity of the approved panel models.

"Pre-Application" project locations, capacity, and acreage may be approximated. Acreage for Cepheus not yet available.

""OPSB Certificate Approved" MW and acreage values include "Under Construction" and "Operational" MW and acreage values.

Map 1 of 3 Map produced on 5/7/2021

The Power of Numbers

Operational Solar		Approved Solar		Potential Solar (Pending and Pre-application)		
Approved MW:	150	Approved MW:	2,046.6	Potential MW:	4,451.9	
		•	,			
Operational Solar Facilities (50 MW or greater)						
Case Number	Related Cases	Project Name	Operational Date	County	MW	
17-0773-EL-BGN	NA NA	Hardin I	2/5/21	Hardin	150	
				TOTALS:	150	
		Approved Solar Facilit	ties (50 MW or greater)			
Case Number	Related Cases	Project Name	Approval Date	County	MW	
17-0774-EL-BGN	NA	Vinton	9/20/18	Vinton	125	
17-1152-EL-BGN		- Hillcrest*	2/15/18	Brown	200	
40 4004 EL DON	18-1267-EL-BGA	VACUE	2/21/19	Danier Highland	450	
18-1024-EL-BGN	NA NA	Willowbrook I	9/17/18	Brown, Highland	150	
18-1334-EL-BGN	NA	Highland	5/16/19	Highland	300	
18-1360-EL-BGN	20-1321-EL-BGA	- Hardin II*	<u>5/16/19</u>	- Hardin	170	
18-1546-EL-BGN	NA	Nestlewood	4/16/20	Brown, Clermont	80	
19-1823-EL-BGN	NA	Madison	3/18/21	Madison	196	
19-1880-EL-BGN	NA	Atlanta Farms	12/22/20	Pickaway	199.6	
19-1881-EL-BGN	NA	Madison Fields	1/21/21	Madison	180	
20-0972-EL-BGN	NA NA	Yellowbud	2/18/21	Pickaway, Ross	274	
20-1288-EL-BGN	NA NA	New Market	3/18/21	Highland	65	
20-0979-EL-BGN	NA NA	Arche	4/15/21	Fulton	107	
under construction				TOTALS:	2,046.6	
	Pendi	ing and Pre-application Se	olar Facilities (50 MW o	r greater)	,, , ,	
Case Number		ect Name	Filing Date	County	MW	
18-1578-EL-BGN	Alamo		12/10/18	Preble	69.9	
18-1579-EL-BGN	Angelina		12/3/18	Preble	80	
20-1084-EL-BGN	Powell Creek		10/7/20	Putnam	150	
20-0931-EL-BGN	Fox Squirrel		10/14/20	Madison	577	
20-1362-EL-BGN	Clearview		12/18/20	Champaign	144	
20-1380-EL-BGN	Ross	s County	10/30/20	Ross	120	
20-1405-EL-BGN		n County	12/24/20	Union	325	
20-1529-EL-BGN	Wheatsborough		2/11/21	Erie	125	
20-1605-EL-BGN	Birch		2/12/21	Allen, Auglaize	300	
20-1612-EL-BGN	Mark Center		12/18/20	Defiance	110	
20-1677-EL-BGN	Cadence		2/1/21	Union	275	
20-1678-EL-BGN	Hardin III		2/11/21	Hardin	300	
20-1679-EL-BGN	Pleasant Prairie		2/19/21	Franklin	250	
20-1680-EL-BGN	Yellow Wood		2/24/21	Clinton	300	
20-1757-EL-BGN		on Ridge	3/26/20	Licking	108	
20-1760-EL-BGN	Juliet		3/12/21	Wood	101	
20-1762-EL-BGN	Sycamore Creek		2/12/21	Crawford	117	
20-1814-EL-BGN	Dodson Creek		pre-application	Highland	117	
21-0004-EL-BGN	Tymochtee		4/29/2021	Wyandot	120	
21-0036-EL-BGN	Marion County		3/5/21	Marion	100	
21-0041-EL-BGN	Palomino		pre-application	Highland	200	
21-0117-EL-BGN	Kingwood		pre-application	Greene	175	
21-0270-EL-BGN	Nottingham		pre-application	Harrison	100	
21-0277-EL-BGN	Border Basin		pre-application	Hancock	120	
21-0293-EL-BGN		epheus	pre-application	Defiance	68	
				TOTALS:	4,451.9	




















Ongoing Research

The Impacts of Solar on Agricultural Production



Legislative Issues:

SB 52

&

HB 118

Jason Rafeld Executive Director jason@ohiosolarcoalition.com ohiosolarcoalition.com